Residential Mortgage Survey Results of Survey for June 2023

(Value in HK\$ million)

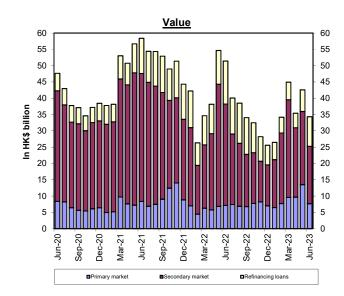
1.	New applications received during the month	<u>Jun 2023</u>	<u>May 2023</u>
	a. Number	8,250	9,530
	(M-o-M % change)	(-13.4%)	(13.9%)
2.	New loans approved during the month		
	a. Value	34,335	42,589
	(M-o-M % change)	(-19.4%)	(20.3%)
	b. Number	7,079	8,591
	(M-o-M % change)	(-17.6%)	(20.5%)
	c. Average size	4.85	4.96
	d. Loan-to-value ratio (%)	54.8	57.5
	e. Contractual life (months)	326	330
	f. Loans associated with co-financing schemes		
	- Value	403	311
	- Number	71	65
	g. Type of property transaction		
	Value		
	- Primary market	7,680	13,521
	- Secondary market	17,565	22,407
	- Refinancing	9,091	6,662
	Number		
	- Primary market	1,402	2,363
	- Secondary market	3,589	4,643
	- Refinancing	2,088	1,585
	h. New loans approved during the month but not yet drawn		
	- Value	31,587	39,459
	- Number	6,473	7,947
3.	New loans drawn down during the month		
	a. Value	28,527	23,919
	(M-o-M % change)	(19.3%)	(40.2%)
	b. Number	6,013	5,071
	(M-o-M % change)	(18.6%)	(32.3%)

		<u>Jun 2023</u>	<u>May 2023</u>
4.	Outstanding loans		
	a. Value	1,841,259	1,828,924
	(M-o-M % change)	(0.7%)	(0.3%)
	(Y-o-Y % change)	(3.8%)	(3.5%)
	b. Loans associated with co-financing schemes		
	Government-funded schemes:		
	- Value	2,742	2,724
	- Number	1,847	1,882
	Schemes offered by the private sector:		
	- Value	23,016	22,990
	- Number	4,997	4,990
	c. Delinquency ratio (%)		
	- More than 3 months	0.07	0.07
	- More than 6 months	0.04	0.04
	d. Rescheduled loan ratio (%)	0.00	0.00
5.	Loans written off		
	a. Value of loans written off during the month	0	0
	b. Loans written off over the past 12 months		
	- Value	0	0
	- As % of the average outstanding loans	*	*
6.	Interest rates on new loans approved during the month		
	a. With reference to Hong Kong Interbank Offered Rate (HIBOR)	94.8%	94%
	b. With reference to Best Lending Rate (BLR)	2.5%	2.8%
	c. Fixed rate	0%	0%
	d. Others	2.7%	3.2%

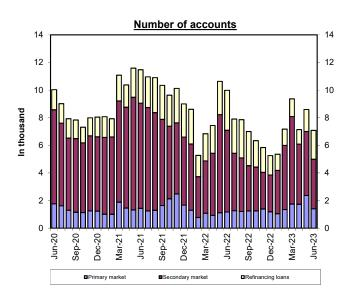
* less than 0.05%

Notes: Figures may not add up to total due to rounding.

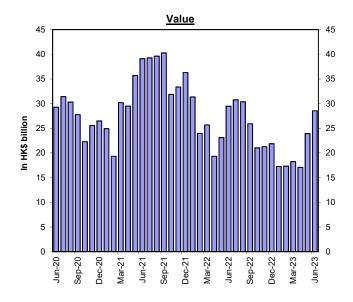
Residential Mortgage Loans in Hong Kong

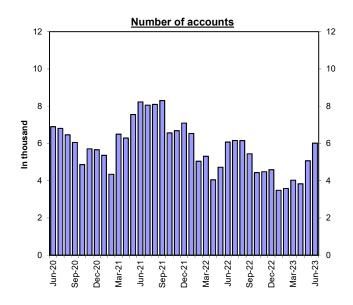


New Loans Approved During the Month



New Loans Drawn Down During the Month





Residential Mortgage Survey

Notes to Annex

- 1. **Residential mortgage loans** (RMLs) of the authorized institutions covered in this survey represent about 99% of the banking sector.
- 2. **RMLs** in this survey are loans (including refinancing loans) to private individuals for the purchase of residential properties, including uncompleted units, but other than those properties under the Home Ownership Scheme, the Private Sector Participation Scheme and the Tenants Purchase Scheme.
- 3. **New loans approved** are mortgage loans approved during the surveyed month. The loans can either be drawn down in the same month or in the following months. Loans that are approved but not yet drawn, which have implications for the amount of gross new loans made in the following months, are shown under the item "New loans approved during the month but not yet drawn".
- 4. **Delinquency ratio** is measured by a ratio of total amount of overdue loans to total outstanding loans.
- 5. **Rescheduled loan ratio** is measured by a ratio of total amount of rescheduled loans to total outstanding loans.
- 6. Co-financing schemes refer to those schemes that involve the provision of topup finance by property developer(s) or other co-financier(s) in addition to mortgage loans advanced by authorized institutions. For loans associated with co-financing schemes, only the portion of loans advanced by reporting institutions is included in this survey.
- 7. Average loan-to-value ratio and average contractual life for new loans approved during the surveyed month are average figures weighted by the amount of new loans approved during the surveyed month by individual reporting institutions.
- Loans written off over the past 12 months as a percentage of the average outstanding loans is calculated as: total value of loans written off during the past 12-month period as a percentage of the average outstanding loan value over the 12-month period [i.e. (opening + closing) ÷ 2].