# Residential Mortgage Survey

## **Results of Survey for March 2016**

1.	New applications received during the month	(Value <u><b>Mar 2016</b></u>	in HK\$ million) Feb 2016			
••	New applications received during the month					
	a. Number	7,446	4,869			
	(M-o-M % change)	(52.9%)	(-24.4%)			
2.	New loans approved during the month					
	a. Value	15,386	12,764			
	(M-o-M % change)	(20.5%)	(-18.1%)			
	b. Number	4,704	3,926			
	(M-o-M % change)	(19.8%)	(-15.9%)			
	c. Average size	3.27	3.25			
	d. Loan-to-value ratio (%)	50.4	50.3			
	e. Contractual life (months)	304	304			
	f. Loans associated with co-financing schemes					
	- Value	405	442			
	- Number	65	106			
	g. Type of property transaction					
	Value					
	- Primary market	3,129	3,399			
	- Secondary market	8,041	5,768			
	- Refinancing	4,216	3,597			
	Number					
	- Primary market	698	767			
	- Secondary market	2,477	1,825			
	- Refinancing	1,529	1,334			
	h. New loans approved during the month but not yet drawn					
	- Value	11,343	10,268			
	- Number	3,495	3,080			
3.	. New loans drawn down during the month					
	a. Value	15,220	10,495			
	(M-o-M % change)	(45.0%)	(-16.2%)			
	b. Number	4,605	3,384			
	(M-o-M % change)	(36.1%)	(-11.3%)			

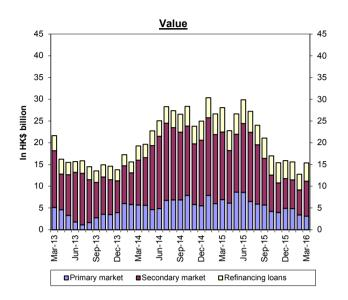
(Value ir	HK\$ million)
Mar 2016	Feb 2016

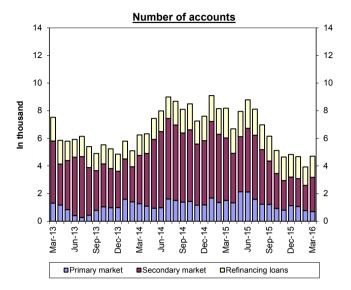
				Mar 2016		Feb 2016
4.	Outstanding	<u>loans</u>				
	a. Value			1,079,495		1,076,033
	(M-o-M %	change)		(0.3%)		(0.04%)
	(Y-o-Y % c	hange)		(6.7%)		(7.8%)
	b. Loans asso	ociated with co-financing schemes				
	Governme	nt-funded schemes:				
	- Value			5,083		5,143
	- Number			10,528		10,712
	Schemes offered by the private sector:					
	- Value			14,008		13,642
	- Number			4,399		4,295
	c. Delinquend	cy ratio (%)				
	- More thar	n 3 months		0.04		0.04
	- More thar	n 6 months		0.02		0.02
	d. Reschedul	ed loan ratio (%)		0.00		0.00
5.	Loans writter	Loans written off				
	a. Value of loa	ans written off during the month		0		0
	b. Loans writt	en off over the past 12 months				
	- Value			0		0
	- As % of the	ne average outstanding loans		*		*
6.	Interest rates on new loans approved during the month					
	a. With refere	ence to Best Lending Rate (BLR)		12.6%		14.2%
	(Breakdown is shown on an absolute interest rate basis)					
	of which:	Less than 2%	0.0%		0.0%	
		2% to less than 2.25%	8.4%		9.5%	
		2.25% to less than 2.5%	1.2%		1.7%	
		2.5% to less than 2.75%	0.8%		0.9%	
		2.75% to less than 3%	0.6%		0.4%	
		3% or more	1.6%		1.7%	
	b. With refere	ence to Hong Kong Interbank Offered Rate		76.1%		77.4%
	c. Fixed rate			9.2%		7.0%
	d. Others			2.1%		1.4%

<sup>\*</sup> less than 0.05%

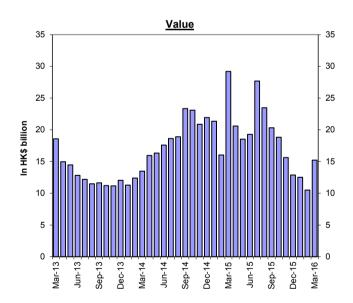
#### Residential Mortgage Loans in Hong Kong

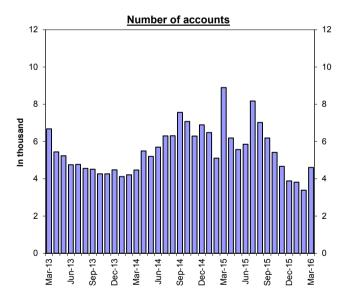
#### **New Loans Approved During the Month**





#### New Loans Drawn Down During the Month





### **Residential Mortgage Survey**

#### **Notes to Annex**

- 1. **Residential mortgage loans** (RMLs) of the authorized institutions covered in this survey represent about 99% of the banking sector.
- 2. **RMLs** in this survey are loans (including refinancing loans) to private individuals for the purchase of residential properties, including uncompleted units, but other than those properties under the Home Ownership Scheme, the Private Sector Participation Scheme and the Tenants Purchase Scheme.
- 3. **New loans approved** are mortgage loans approved during the surveyed month. The loans can either be drawn down in the same month or in the following months. Loans that are approved but not yet drawn, which have implications for the amount of gross new loans made in the following months, are shown under the item "New loans approved during the month but not yet drawn".
- 4. **Delinquency ratio** is measured by a ratio of total amount of overdue loans to total outstanding loans.
- 5. **Rescheduled loan ratio** is measured by a ratio of total amount of rescheduled loans to total outstanding loans.
- 6. **Co-financing schemes** refer to those schemes that involve the provision of topup finance by property developer(s) or other co-financier(s) in addition to mortgage loans advanced by authorized institutions. For loans associated with co-financing schemes, only the portion of loans advanced by reporting institutions is included in this survey.
- 7. Average loan-to-value ratio and average contractual life for new loans approved during the surveyed month are average figures weighted by the amount of new loans approved during the surveyed month by individual reporting institutions.
- 8. **Loans written off** over the past 12 months as a percentage of the average outstanding loans is calculated as: total value of loans written off during the past 12-month period as a percentage of the average outstanding loan value over the 12-month period [i.e. (opening + closing) ÷ 2].