# **Residential Mortgage Survey**

## **Results of Survey for January 2013**

		(Value in HK\$ million)	
		<u>Jan 2013</u>	<u>Dec 2012</u>
1.	New loans drawn down during the month		
	a. Value	15,861	18,865
	(M-o-M % change)	(-15.9%)	(-10.8%)
	b. Number	5,997	6,874
	(M-o-M % change)	(-12.8%)	(-12.9%)
2.	New loans approved during the month		
	a. Value	21,244	15,187
	(M-o-M % change)	(39.9%)	(-37.1%)
	b. Number	7,738	5,583
	(M-o-M % change)	(38.6%)	(-35.0%)
	c. Average size	2.75	2.72
	d. Loan-to-value ratio (%)	55.6	52.4
	e. Contractual life (months)	300	300
	f. Loans associated with co-financing schemes		
	- Value	298	284
	- Number	68	64
	g. Type of property transaction		
	Value		
	- Primary market	3,311	3,104
	- Secondary market	14,683	9,472
	- Refinancing	3,250	2,612
	Number		
	- Primary market	792	716
	- Secondary market	5,225	3,523
	- Refinancing	1,721	1,344
	h. New loans approved during the month but not yet drawn		
	- Value	16,538	11,182
	- Number	5,828	3,962
	i. Number of applications (cases)	11,932	7,449
	(M-o-M % change)	(60.2%)	(-29.9%)

			<u>J</u> 8	an 2013	Dec 2012
3.	Outstanding loans				
	a. Value		8	873,725	868,286
	(M-o-M % change)			(0.6%)	(1.3%)
	(Y-o-Y % change)			(9.2%)	(8.4%)
	b. Loans associated with co-fi	nancing schemes			
	Government-funded schem	es:			
	- Value			8,432	8,609
	- Number			18,633	18,926
	Schemes offered by the private sector:				
	- Value			8,688	8,578
	- Number			4,292	4,301
	c. Delinquency ratio (%)				
	- More than 3 months			0.01	0.02
	- More than 6 months			0.01	0.01
	d. Rescheduled loan ratio (%)			0.01	0.01
4.	Loans written off				
	a. Value of loans written off du	uring the month		1	2
	b. Loans written off over the p	ast 12 months			
	- Value			25	26
	- As % of the average outst	anding loans		*	*
5.	Interest rates on new loans a	approved during the month			
	a. With reference to BLR	90.3%		90.4%	
	(Breakdown is shown on ar	absolute interest rate basis)			
	of which: Less than 2%	,	0.0%	0.0%	6
	2% to less tha	n 2.25%	81.0%	80.5%	6
	2.25% to less	than 2.5%	4.3%	4.4%	6
	2.5% to less th	nan 2.75%	1.6%	1.5%	6
	2.75% to less	than 3%	1.1%	1.4%	6
	3% or more		2.3%	2.6%	6
	b. With reference to HIBOR			7.4%	7.7%
	c. Fixed rate			0.3%	0.3%
	d. Others			2.0%	1.6%

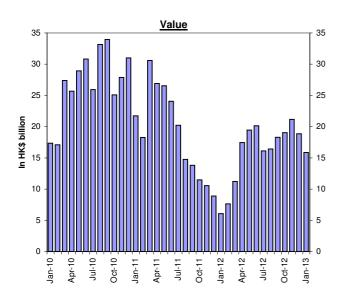
Abbreviation:

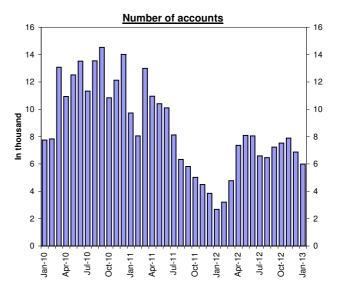
BLR refers to the best lending rate. HIBOR refers to Hong Kong interbank offered rate.

<sup>\*</sup> less than 0.05%

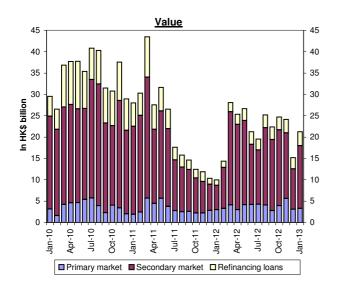
#### Residential Mortgage Loans in Hong Kong

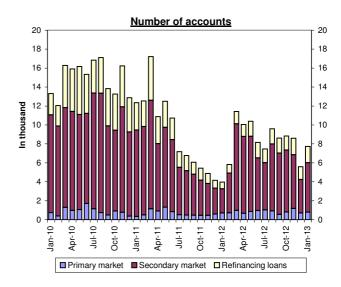
#### New Loans Drawn Down During the Month





#### **New Loans Approved During the Month**





### **Residential Mortgage Survey**

#### **Notes to Annex**

- 1. **Residential mortgage loans** (RMLs) of the authorized institutions covered in this survey represent about 99% of the banking sector.
- 2. **RMLs** in this survey are loans (including refinancing loans) to private individuals for the purchase of residential properties, including uncompleted units, but other than those properties under the Home Ownership Scheme, the Private Sector Participation Scheme and the Tenants Purchase Scheme.
- 3. **New loans approved** are mortgage loans approved during the surveyed month. The loans can either be drawn down in the same month or in the following months. Loans that are approved but not yet drawn, which have implications for the amount of gross new loans made in the following months, are shown under the item "New loans approved during the month but not yet drawn".
- 4. **Delinquency ratio** is measured by a ratio of total amount of overdue loans to total outstanding loans.
- 5. **Rescheduled loan ratio** is measured by a ratio of total amount of rescheduled loans to total outstanding loans.
- 6. **Co-financing schemes** refer to those schemes that involve the provision of topup finance by property developer(s) or other co-financier(s) in addition to mortgage loans advanced by authorized institutions. For loans associated with co-financing schemes, only the portion of loans advanced by reporting institutions is included in this survey.
- 7. Average loan-to-value ratio and average contractual life for new loans approved during the surveyed month are average figures weighted by the amount of new loans approved during the surveyed month by individual reporting institutions.
- 8. **Loans written off** over the past 12 months as a percentage of the average outstanding loans is calculated as: total value of loans written off during the past 12-month period as a percentage of the average outstanding loan value over the 12-month period [i.e. (opening + closing) ÷ 2].