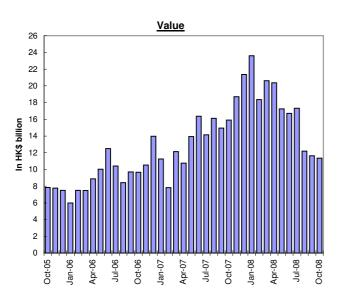
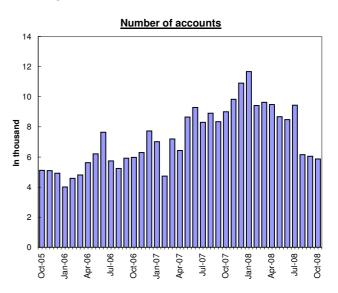
Results of Survey for October 2008					
23	autł	norized institutions	October 2008	(Value in HK\$ million) September 2008	
1.		w loans drawn down during the month			
	a.	Value M-o-M % change	11,344 -2.6%	11,641 -4.6%	
	b.	Number	5,864	6,045	
2.	Ne	w loans approved during the month			
	a.	Value	13,658	14,513	
	Ŀ	M-o-M % change	-5.9%	7.8%	
		Number Average size	6,890 1.98	7,444 1.95	
	d.	Loan-to-value ratio (%)	61.5	63.9	
	e. f.	Contractual life (months) Loans associated with co-financing schemes	261	256	
	1.	- Value	108	207	
		- Number	63	91	
	g.	Type of property transaction - Value			
		- Primary market	1,770	1,774	
		- Secondary market	9,311	9,896	
		- Refinancing - Number	2,577	2,844	
		- Primary market	511	599	
		- Secondary market	4,930	5,303	
	h	 Refinancing New loans approved during the month but not yet drawn 	1,449	1,542	
		- Value	8,889	9,859	
	i.	- Number	4,481	5,026	
•		Number of applications (cases)	9,365	10,440	
3.		tstanding loans			
	a.	Value M-o-M % change	599,973 0.5%	596,724 0.2%	
		Y-o-Y % change	9.2%	9.3%	
	b.	Loans associated with co-financing schemes			
		Government-funded schemes: - Value	26,598	27,088	
		- Number	41,804	42,288	
		Schemes offered by the private sector: - Value	16,133	16,554	
		- Number	11,952	12,175	
	c.	Delinquency ratio (%)			
		- More than 3 months - More than 6 months	0.05 0.02	0.05 0.02	
	d.	Rescheduled loan ratio (%)	0.13	0.14	
4.	Loans written off				
	a.	Value of loans written off during the month	7	7	
	b.	Loans written off over the past 12 months			
		 Value As % of the average outstanding loans 	138	163	
5.					
э.	<u>а.</u>	More than 2.5% below BLR	51.7%	83.1%	
	b.	More than 2.25% and up to 2.5% below BLR	18.3%	5.2%	
	c.	More than 2% and up to 2.25% below BLR	10.0%	2.4%	
	d. e.	More than 1.75% and up to 2% below BLR More than 1.5% and up to 1.75% below BLR	7.7% 2.9%	1.3% 0.5%	
	f.	More than 1.25% and up to 1.5% below BLR	1.6%	1.5%	
	g.	More than 1% and up to 1.25% below BLR	0.4%	0.5%	
	h. i.	More than 0.75% and up to 1% below BLR More than 0.5% and up to 0.75% below BLR	0.8% 0.2%	0.6% 0.1%	
	j.	More than 0.25% and up to 0.5% below BLR	1.1%	0.2%	
	k. I.	More than 0% and up to 0.25% below BLR At BLR	0.2% 0.7%	0.1%	
		Above BLR	0.6%	0.4% 0.3%	
	n.	Fixed rate	0.0%	0.0%	
	0.	Others	3.8%	3.8%	

Abbreviation: BLR refers to the best lending rate. * less than 0.05%

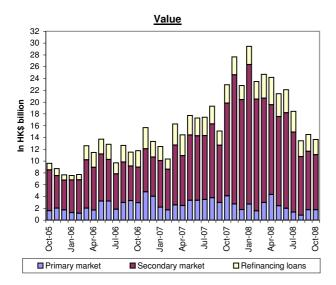
Residential Mortgage Loans in Hong Kong (23 authorized institutions)

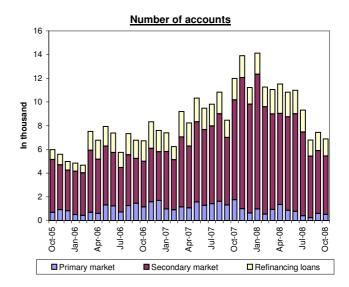


New Loans Drawn Down During the Month



New Loans Approved During the Month





Residential Mortgage Survey

Notes to Annex

- 1. The Residential Mortgage Survey is a continuous monthly survey covering 23 authorized institutions in the banking industry.
- 2. **Residential mortgage loans** (RMLs) in this survey are loans (including refinancing loans) to private individuals for the purchase of residential properties, including uncompleted units, but other than those properties under the Home Ownership Scheme, the Private Sector Participation Scheme and the Tenants Purchase Scheme.
- 3. Gross new loans made are new mortgage loans drawn down during the surveyed month.
- 4. **New loans approved** are mortgage loans approved during the surveyed month. The loans can either be drawn down in the same month or in the following months. Loans that are approved but not yet drawn, which have implications for the amount of gross new loans made in the following months, are shown under the item "New loans approved during the month but not yet drawn".
- 5. **Delinquency ratio** is measured by a ratio of total amount of overdue loans to total outstanding loans.
- 6. **Rescheduled loan ratio** is measured by a ratio of total amount of rescheduled loans to total outstanding loans.
- 7. **Co-financing schemes** refer to those schemes that involve the provision of topup finance by property developer(s) or other co-financier(s) in addition to mortgage loans advanced by authorized institutions. For loans associated with co-financing schemes, only the portion of loans advanced by reporting institutions is included in this survey.
- 8. Average loan-to-value ratio and average contractual life for new loans approved during the surveyed month are average figures weighted by the amount of new loans approved during the surveyed month by individual reporting institutions.
- Loans written off over the past 12 months as a percentage of the average outstanding loans is calculated as: total value of loans written off during the past 12-month period as a percentage of the average outstanding loan value over the 12-month period [i.e. (opening + closing) ÷ 2].