(Value in HK\$ million)

		<u>April 2011</u>	March 2011
1.	New loans drawn down during the month		
	a. Value M-o-M % change b. Number	26,904 -12.1% 10,957	30,596 67.5% 12,993
2.	New loans approved during the month		
	<ul> <li>a. Value</li></ul>	27,552 -36.7% 10,872 2.53 54.5 283	43,504 43.5% 17,207 2.53 55.8 283
	- Value - Number	220 60	427 101
	g. Type of property transaction - Value - Primary market - Secondary market - Refinancing - Number - Primary market - Secondary market - Refinancing	4,445 17,363 5,744 915 7,102 2,855	5,704 28,356 9,444 1,148 11,450 4,609
	<ul> <li>h. New loans approved during the month but not yet drawn</li> <li>Value</li> <li>Number</li> <li>i. Number of applications (cases)</li> </ul>	20,993 8,380 14,782	33,320 13,050 23,153
3.	Outstanding loans		
	<ul> <li>a. Value M-o-M % change Y-o-Y % change b. Loans associated with co-financing schemes Government-funded schemes: </li> </ul>	770,217 1.1% 15.7%	761,682 0.8% 15.7%
	<ul> <li>- Value</li> <li>- Number</li> <li>Schemes offered by the private sector:</li> </ul>	12,841 25,511	13,236 25,946
	<ul> <li>Value</li> <li>Number</li> <li>Delinquency ratio (%)</li> <li>More than 3 months</li> </ul>	7,526 5,574 0.02	7,775 5,776 0.01
	- More than 6 months d. Rescheduled loan ratio (%)	0.01 0.03	0.01 0.03
4.	Loans written off	0	2
	<ul><li>a. Value of loans written off during the month</li><li>b. Loans written off over the past 12 months</li><li>- Value</li></ul>	27	29
_	- As % of the average outstanding loans	*	*
э.	Interest rates on new loans approved during the month a. With reference to BLR	8.7%	7.4%
	(Breakdown is shown on an absolute interest rate basis) of which:  Less than 2%  2% to less than 2.25%  2.25% to less than 2.75%  2.5% to less than 3.75%  2.75% to less than 3%  3% to less than 3.25%  3.25% to less than 3.75%  3.5% to less than 3.75%  3.75% to less than 4%  4% or more  b. With reference to HIBOR  c. Fixed rate	0.0% 4.2% 1.5% 1.2% 0.8% 0.4% 0.2% 0.1% 0.1% 89.8% 0.1%	0.0% 3.7% 1.3% 0.8% 0.7% 0.3% 0.2% 0.1% 0.1% 0.2% 91.7% 0.1%
	d. Others	1.4%	0.1%

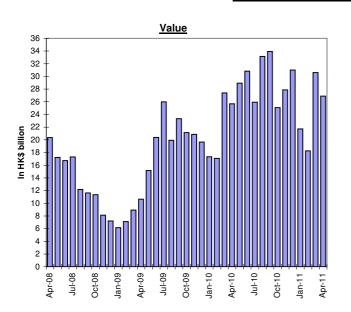
#### Abbreviation:

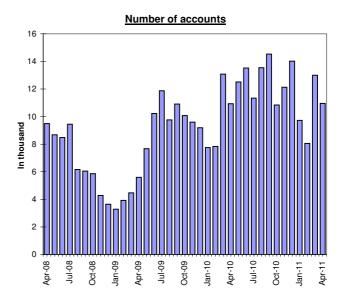
BLR refers to the best lending rate.
HIBOR refers to Hong Kong interbank offered rate.

<sup>\*</sup> less than 0.05%

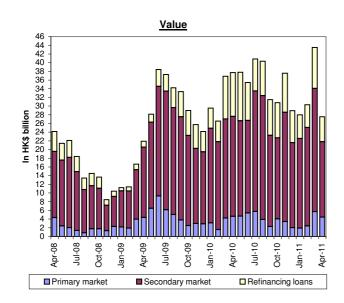
### Residential Mortgage Loans in Hong Kong

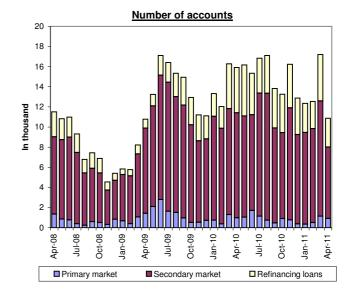
## New Loans Drawn Down During the Month





## **New Loans Approved During the Month**





# **Residential Mortgage Survey**

### **Notes to Annex**

- 1. **Residential mortgage loans** (RMLs) of the authorized institutions covered in this survey represent about 98% of the banking sector.
- 2. **RMLs** in this survey are loans (including refinancing loans) to private individuals for the purchase of residential properties, including uncompleted units, but other than those properties under the Home Ownership Scheme, the Private Sector Participation Scheme and the Tenants Purchase Scheme.
- 3. New loans approved are mortgage loans approved during the surveyed month. The loans can either be drawn down in the same month or in the following months. Loans that are approved but not yet drawn, which have implications for the amount of gross new loans made in the following months, are shown under the item "New loans approved during the month but not yet drawn".
- 4. **Delinquency ratio** is measured by a ratio of total amount of overdue loans to total outstanding loans.
- 5. **Rescheduled loan ratio** is measured by a ratio of total amount of rescheduled loans to total outstanding loans.
- 6. Co-financing schemes refer to those schemes that involve the provision of topup finance by property developer(s) or other co-financier(s) in addition to mortgage loans advanced by authorized institutions. For loans associated with co-financing schemes, only the portion of loans advanced by reporting institutions is included in this survey.
- 7. Average loan-to-value ratio and average contractual life for new loans approved during the surveyed month are average figures weighted by the amount of new loans approved during the surveyed month by individual reporting institutions.
- 8. **Loans written off** over the past 12 months as a percentage of the average outstanding loans is calculated as: total value of loans written off during the past 12-month period as a percentage of the average outstanding loan value over the 12-month period [i.e. (opening + closing) ÷ 2].