Chart 1: Comparison of perceived banks' credit approval stance relative to 6 months ago

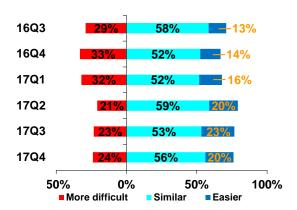


Chart 2: Change in banks' stance on existing credit lines

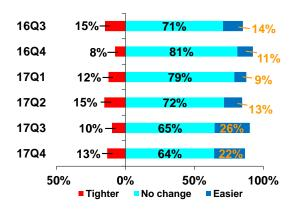
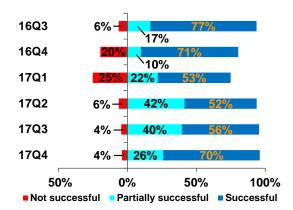


Chart 3: Outcomes of new bank credit applications



Note: Figures may not add up to 100% due to rounding