## **Residential Mortgage Survey**

# **Results of Survey for August 2017**

		(Value in HK\$ million) <u>Aug 2017</u> <u>Jul 2017</u>	
1.	New applications received during the month		
	a. Number	10,908	9,090
	(M-o-M % change)	(20.0%)	(-38.0%)
2.	New loans approved during the month		
	a. Value	30,061	33,683
	(M-o-M % change)	(-10.8%)	(-23.5%)
	b. Number	7,997	8,878
	(M-o-M % change)	(-9.9%)	(-22.5%)
	c. Average size	3.76	3.79
	d. Loan-to-value ratio (%)	48.3	48.3
	e. Contractual life (months)	315	316
	f. Loans associated with co-financing schemes		
	- Value	1,126	1,212
	- Number	206	227
	g. Type of property transaction		
	Value		
	- Primary market	5,922	7,490
	- Secondary market	13,315	14,419
	- Refinancing	10,824	11,774
	Number		
	- Primary market	1,091	1,363
	- Secondary market	3,666	3,949
	- Refinancing	3,240	3,566
	h. New loans approved during the month but not yet drawn		
	- Value	24,326	26,497
	- Number	6,379	6,895
3.	New loans drawn down during the month		
	a. Value	28,091	32,416
	(M-o-M % change)	(-13.3%)	(1.2%)
	b. Number	7,561	8,442
	(M-o-M % change)	(-10.4%)	(-1.8%)

(Value	in	HK\$	million)	)
--------	----	------	----------	---

		(Value in HK\$ million)	
		Aug 2017	<u>Jul 2017</u>
4.	Outstanding loans		
	a. Value	1,178,118	1,172,032
	(M-o-M % change)	(0.5%)	(1.0%)
	(Y-o-Y % change)	(8.2%)	(7.9%)
	b. Loans associated with co-financing schemes		
	Government-funded schemes:		
	- Value	4,286	4,089
	- Number	7,689	7,804
	Schemes offered by the private sector:		
	- Value	19,407	19,286
	- Number	5,180	5,165
	c. Delinquency ratio (%)		
	- More than 3 months	0.03	0.03
	- More than 6 months	0.02	0.02
	d. Rescheduled loan ratio (%)	0.00	0.00
5.	Loans written off		
	a. Value of loans written off during the month	0	0
	b. Loans written off over the past 12 months		
	- Value	0	0
	- As % of the average outstanding loans	*	*
6.	Interest rates on new loans approved during the month		
	With reference to Hong Kong Interbank Offered Rate (HIBOR)	95.4%	95.9%
	b. With reference to Best Lending Rate (BLR)	2.1%	2.0%
	c. Fixed rate	1.1%	0.8%
	d. Others	1.4%	1.3%

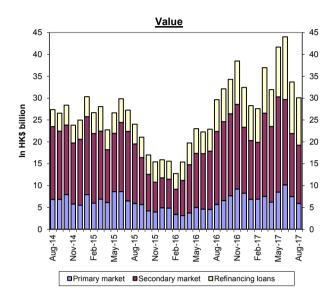
<sup>\*</sup> less than 0.05%

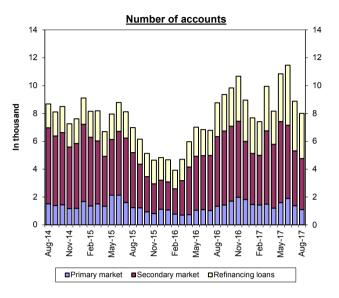
#### Note:

(Updates in October 2020) Due to classification issues of the data submitted by a reporting institution for the residential mortgage survey earlier, relevant results need to be revised. Details can be found on monthly statistical bulletin.

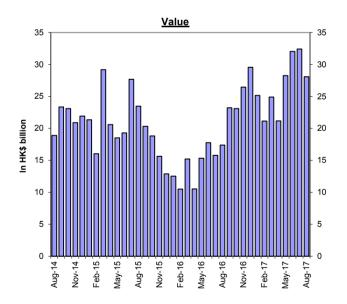
#### Residential Mortgage Loans in Hong Kong

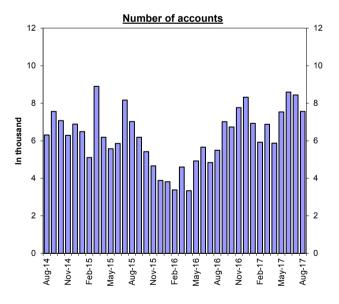
### **New Loans Approved During the Month**





### **New Loans Drawn Down During the Month**





## **Residential Mortgage Survey**

### **Notes to Annex**

- 1. **Residential mortgage loans** (RMLs) of the authorized institutions covered in this survey represent about 99% of the banking sector.
- 2. **RMLs** in this survey are loans (including refinancing loans) to private individuals for the purchase of residential properties, including uncompleted units, but other than those properties under the Home Ownership Scheme, the Private Sector Participation Scheme and the Tenants Purchase Scheme.
- 3. **New loans approved** are mortgage loans approved during the surveyed month. The loans can either be drawn down in the same month or in the following months. Loans that are approved but not yet drawn, which have implications for the amount of gross new loans made in the following months, are shown under the item "New loans approved during the month but not yet drawn".
- 4. **Delinquency ratio** is measured by a ratio of total amount of overdue loans to total outstanding loans.
- 5. **Rescheduled loan ratio** is measured by a ratio of total amount of rescheduled loans to total outstanding loans.
- 6. **Co-financing schemes** refer to those schemes that involve the provision of topup finance by property developer(s) or other co-financier(s) in addition to mortgage loans advanced by authorized institutions. For loans associated with co-financing schemes, only the portion of loans advanced by reporting institutions is included in this survey.
- 7. Average loan-to-value ratio and average contractual life for new loans approved during the surveyed month are average figures weighted by the amount of new loans approved during the surveyed month by individual reporting institutions.
- 8. **Loans written off** over the past 12 months as a percentage of the average outstanding loans is calculated as: total value of loans written off during the past 12-month period as a percentage of the average outstanding loan value over the 12-month period [i.e. (opening + closing) ÷ 2].