Residential Mortgage Survey Results of Survey for July 2014

		(Value in HK\$ million)	
		<u>Jul 2014</u>	<u>Jun 2014</u>
1. !	New loans drawn down during the month		
i	a. Value	18,627	17,585
	(M-o-M % change)	(5.9%)	(7.7%)
ı	b. Number	6,296	5,699
	(M-o-M % change)	(10.5%)	(9.6%)
2 . <u>!</u>	New loans approved during the month		
ä	a. Value	28,286	25,047
	(M-o-M % change)	(12.9%)	(10.1%)
l	b. Number	8,995	7,990
	(M-o-M % change)	(12.6%)	(7.3%)
(c. Average size	3.14	3.13
(d. Loan-to-value ratio (%)	57.2	56.6
•	e. Contractual life (months)	311	306
1	f. Loans associated with co-financing schemes		
	- Value	562	392
	- Number	134	87
Ç	g. Type of property transaction		
	Value		
	- Primary market	6,747	4,833
	- Secondary market	17,752	16,669
	- Refinancing	3,787	3,545
	Number		
	- Primary market	1,609	969
	- Secondary market	5,832	5,528
	- Refinancing	1,554	1,493
ı	h. New loans approved during the month but not yet drawn		
	- Value	23,859	20,466
	- Number	7,459	6,526
i	i. Number of applications (cases)	12,728	11,442
	(M-o-M % change)	(11.2%)	(2.4%)

		Jul 2014	<u>Jun 2014</u>
3.	Outstanding loans		
	a. Value	940,029	934,078
	(M-o-M % change)	(0.6%)	(0.7%)
	(Y-o-Y % change)	(4.6%)	(4.2%)
	b. Loans associated with co-financing schemes		
	Government-funded schemes:		
	- Value	6,350	6,414
	- Number	14,330	14,596
	Schemes offered by the private sector:		
	- Value	8,908	8,952
	- Number	3,689	3,713
	c. Delinquency ratio (%)		
	- More than 3 months	0.03	0.02
	- More than 6 months	0.01	0.01
	d. Rescheduled loan ratio (%)	0.00	0.00
4.	Loans written off		
	a. Value of loans written off during the month	0	0
	b. Loans written off over the past 12 months		
	- Value	3	3
	- As % of the average outstanding loans	*	*
5.	Interest rates on new loans approved during the	e month	
	a. With reference to BLR	17.4%	21.0%
	(Breakdown is shown on an absolute interest rat	te basis)	
	of which: Less than 2%	0.0%	0.0%
	2% to less than 2.25%	11.8%	16.1%
	2.25% to less than 2.5%	2.3%	1.9%
	2.5% to less than 2.75%	0.7%	0.8%
	2.75% to less than 3%	1.5%	0.9%
	3% or more	1.1%	1.3%
	b. With reference to HIBOR	80.2%	76.7%
	c. Fixed rate	0.0%	0.0%
	d. Others	2.4%	2.3%

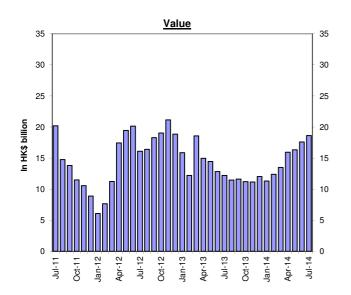
Abbreviation:

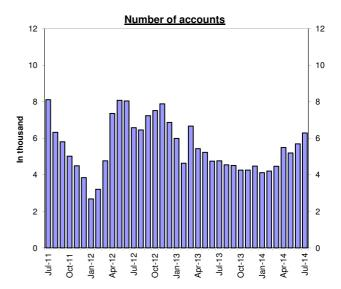
BLR refers to the best lending rate. HIBOR refers to Hong Kong interbank offered rate.

^{*} less than 0.05%

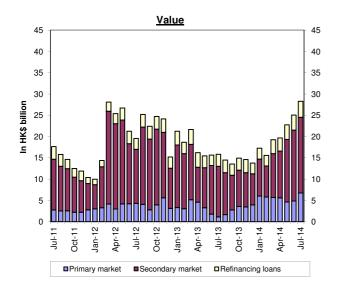
Residential Mortgage Loans in Hong Kong

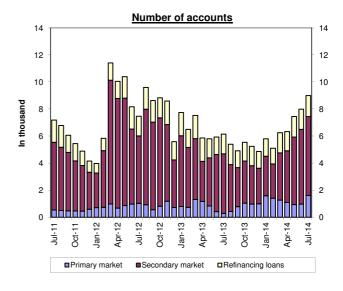
New Loans Drawn Down During the Month





New Loans Approved During the Month





Residential Mortgage Survey

Notes to Annex

- 1. **Residential mortgage loans** (RMLs) of the authorized institutions covered in this survey represent about 99% of the banking sector.
- 2. **RMLs** in this survey are loans (including refinancing loans) to private individuals for the purchase of residential properties, including uncompleted units, but other than those properties under the Home Ownership Scheme, the Private Sector Participation Scheme and the Tenants Purchase Scheme.
- 3. **New loans approved** are mortgage loans approved during the surveyed month. The loans can either be drawn down in the same month or in the following months. Loans that are approved but not yet drawn, which have implications for the amount of gross new loans made in the following months, are shown under the item "New loans approved during the month but not yet drawn".
- 4. **Delinquency ratio** is measured by a ratio of total amount of overdue loans to total outstanding loans.
- 5. **Rescheduled loan ratio** is measured by a ratio of total amount of rescheduled loans to total outstanding loans.
- 6. **Co-financing schemes** refer to those schemes that involve the provision of topup finance by property developer(s) or other co-financier(s) in addition to mortgage loans advanced by authorized institutions. For loans associated with co-financing schemes, only the portion of loans advanced by reporting institutions is included in this survey.
- 7. Average loan-to-value ratio and average contractual life for new loans approved during the surveyed month are average figures weighted by the amount of new loans approved during the surveyed month by individual reporting institutions.
- 8. **Loans written off** over the past 12 months as a percentage of the average outstanding loans is calculated as: total value of loans written off during the past 12-month period as a percentage of the average outstanding loan value over the 12-month period [i.e. (opening + closing) ÷ 2].