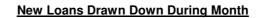
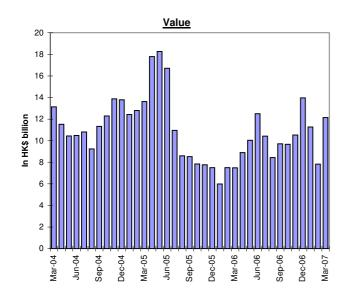
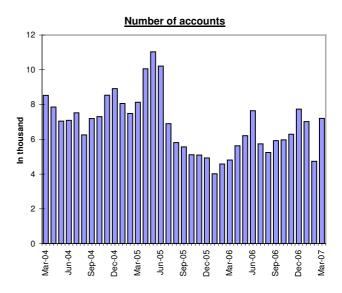
Re	Results of Survey for May 2007				
			<u>May 2007</u>	(Value in HK\$ million) April 2007	
23 authorized institutions					
1.	Ne	w loans drawn down during month			
	a.	Value	13,936	10,753	
		M-o-M % change	29.6%	-11.4%	
•		Number	8,651	6,429	
2.	New loans approved during month				
	a.	Value M-o-M % change	17,737 22.7%	14,457 -11.3%	
	b.	Number	10,335	8,230	
		Average size	1.72	1.76	
		Loan-to-value ratio (%) Contractual life (months)	61.6 240	61.2 240	
	f.	Loans associated with co-financing schemes	240	240	
		- Value	583	539	
	g.	- Number Type of property transaction	364	344	
	y.	- Value			
		- Primary market	3,359	2,478	
		- Secondary market	11,060	8,455	
		- Refinancing - Number	3,318	3,524	
		- Primary market	1,568	1,066	
		- Secondary market	6,764	5,210	
	h	 Refinancing New loans approved during month but not yet drawn 	2,003	1,954	
		- Value	12,421	10,536	
		- Number	7,105	5,996	
_	i.	Number of applications (cases)	16,044	13,068	
3.	<u>Ou</u>	tstanding loans			
	a.	Value	532,451	530,973	
		M-o-M % change Y-o-Y % change	0.3% 1.2%	0.1% 0.7%	
	b.	Loans associated with co-financing schemes			
		Government-funded schemes: - Value	35,252	35,575	
		- Number	51,802	51,276	
		Schemes offered by the private sector:			
		- Value - Number	23,230 15,501	23,620 15,615	
	c.	Delinquency ratio (%)	10,001	10,010	
		- More than 3 months	0.16	0.17	
	Ь	- More than 6 months Rescheduled loan ratio (%)	0.07 0.25	0.08 0.26	
4.		ans written off	0.20	0.20	
ч.			14	21	
	a. b.	Value of loans written off during month Loans written off over the past 12 months	44	31	
	~.	- Value	533	515	
		- As % of the average outstanding loans	0.1	0.1	
5.	Interest margin on new loans approved during month				
	a.	More than 2.5% below BLR	85.2%	76.0%	
	b.	More than 2.25% and up to 2.5% below BLR	0.9%	1.1%	
	c. d.	More than 2% and up to 2.25% below BLR More than 1.75% and up to 2% below BLR	0.9% 0.8%	0.7% 0.7%	
	е.	More than 1.5% and up to 1.75% below BLR	0.3%	0.3%	
	f.	More than 1.25% and up to 1.5% below BLR	0.2%	0.1%	
	g. h.	More than 1% and up to 1.25% below BLR More than 0.75% and up to 1% below BLR	0.1% 0.1%	0.1% 0.2%	
	i.	More than 0.75% and up to 0.75% below BLR	0.1%	0.2%	
	j.	More than 0.25% and up to 0.5% below BLR	0.0%	0.0%	
	k. I.	More than 0% and up to 0.25% below BLR At BLR	0.0% 0.1%	0.0% 0.1%	
		Above BLR	0.1%	0.1%	
	n.	Fixed rate	0.0%	0.0%	
	0.	Others	11.3%	20.6%	

Abbreviation: BLR refers to the best lending rate.

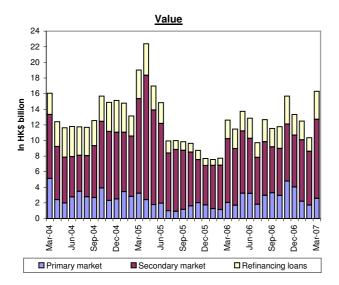
Residential Mortgage Loans in Hong Kong (23 authorized institutions)

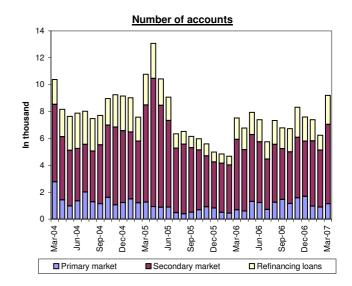






New Loans Approved During Month





Residential Mortgage Survey

Notes to Annex

- 1. The Residential Mortgage Survey is a continuous monthly survey covering 23 authorized institutions in the banking industry.
- 2. **Residential mortgage loans** (RMLs) in this survey are loans (including refinancing loans) to private individuals for the purchase of residential properties, including uncompleted units, but other than those properties under the Home Ownership Scheme, the Private Sector Participation Scheme and the Tenants Purchase Scheme.
- 3. Gross new loans made are new mortgage loans drawn down during the surveyed month.
- 4. **New loans approved** are mortgage loans approved during the surveyed month. The loans can either be drawn down in the same month or in the following months. Loans that are approved but not yet drawn, which have implications for the amount of gross new loans made in the following months, are shown under the item "New loans approved during month but not yet drawn".
- 5. **Delinquency ratio** is measured by a ratio of total amount of overdue loans to total outstanding loans.
- 6. **Rescheduled loan ratio** is measured by a ratio of total amount of rescheduled loans to total outstanding loans.
- 7. **Co-financing schemes** refer to those schemes that involve provision of top-up finance by property developer(s) or other co-financier(s) in addition to mortgage loans advanced by authorized institutions. For loans associated with co-financing schemes, only the portion of loans advanced by reporting institutions is included in this survey.
- 8. Average loan-to-value ratio and average contractual life for new loans approved during the surveyed month are average figures weighted by the amount of new loans approved during the surveyed month by individual reporting institutions.
- Loans written off over the past 12 months as a percentage of the average outstanding loans is calculated as: total value of loans written off during the past 12-month period as a percentage of the average outstanding loan value over the 12-month period [i.e. (opening + closing) ÷2].