(Value in HK\$ million)

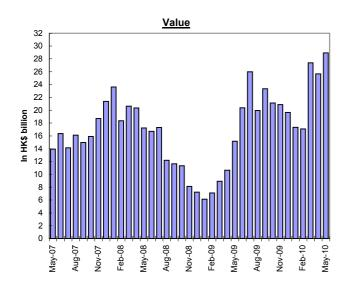
		<u>May 2010</u>	April 2010
1.	New loans drawn down during the month		
	a. Value M-o-M % change b. Number	28,929 12.7% 12,509	25,675 -6.2% 10,933
2.	New loans approved during the month		
	a. Value M-o-M % change b. Number c. Average size d. Loan-to-value ratio (%) e. Contractual life (months) f. Loans associated with co-financing schemes - Value - Number g. Type of property transaction - Value - Primary market - Secondary market - Refinancing - Number - Primary market - Secondary market - Refinancing - Number - Primary market - Refinancing h. New loans approved during the month but not yet drawn	37,779 0.1% 16,164 2.34 59.4 244 163 73 4,659 21,954 11,166 1,056 10,039 5,069	37,725 2.4% 15,907 2.37 60.4 263 193 73 4,625 22,997 10,104 979 10,443 4,485
	h. New loans approved during the month but not yet drawn - Value	27,745	30,199
	- Number i. Number of applications (cases)	11,981 20,283	12,556 22,818
3.	Outstanding loans		
	 a. Value M-o-M % change Y-o-Y % change b. Loans associated with co-financing schemes Government-funded schemes: - Value 	675,590 1.5% 13.8%	665,629 1.1% 13.0%
	- Number Schemes offered by the private sector: - Value - Number	31,249 11,440 8,251	31,891 11,886 8,504
	c. Delinquency ratio (%) - More than 3 months - More than 6 months d. Rescheduled loan ratio (%)	0.03 0.02 0.06	0.03 0.02 0.06
4.	Loans written off		
	 a. Value of loans written off during the month b. Loans written off over the past 12 months - Value - As % of the average outstanding loans 	5 135 *	2 141 *
5.	Interest rates on new loans approved during the month		
	a. With reference to BLR (Breakdown is shown on an absolute interest rate basis) of which: Less than 2% 2% to less than 2.25% 2.25% to less than 2.75% 2.5% to less than 3.75% 2.75% to less than 3% 3% to less than 3.25% 3.25% to less than 3.5% 3.5% to less than 3.75% 3.75% to less than 4% 4% or more b. With reference to HIBOR c. Fixed rate d. Others	16.4% 0.0% 11.2% 1.6% 1.4% 0.4% 0.7% 0.3% 0.3% 0.1% 0.4% 82.7% 0.0% 0.9%	18.3% 0.0% 13.5% 1.3% 1.8% 0.5% 0.3% 0.5% 0.2% 0.1% 0.1% 80.9% 0.0% 0.8%

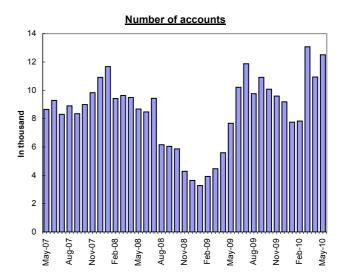
Abbreviation:
BLR refers to the best lending rate.
HIBOR refers to Hong Kong interbank offered rate.

^{*} less than 0.05%

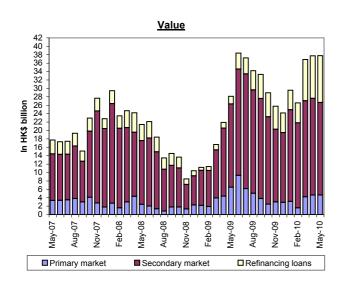
Residential Mortgage Loans in Hong Kong

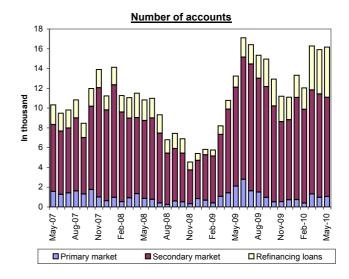
New Loans Drawn Down During the Month





New Loans Approved During the Month





Residential Mortgage Survey

Notes to Annex

- 1. **Residential mortgage loans** (RMLs) of the authorized institutions covered in this survey represent about 98% of the banking sector.
- 2. **RMLs** in this survey are loans (including refinancing loans) to private individuals for the purchase of residential properties, including uncompleted units, but other than those properties under the Home Ownership Scheme, the Private Sector Participation Scheme and the Tenants Purchase Scheme.
- 3. **New loans approved** are mortgage loans approved during the surveyed month. The loans can either be drawn down in the same month or in the following months. Loans that are approved but not yet drawn, which have implications for the amount of gross new loans made in the following months, are shown under the item "New loans approved during the month but not yet drawn".
- 4. **Delinquency ratio** is measured by a ratio of total amount of overdue loans to total outstanding loans.
- 5. **Rescheduled loan ratio** is measured by a ratio of total amount of rescheduled loans to total outstanding loans.
- 6. Co-financing schemes refer to those schemes that involve the provision of topup finance by property developer(s) or other co-financier(s) in addition to mortgage loans advanced by authorized institutions. For loans associated with co-financing schemes, only the portion of loans advanced by reporting institutions is included in this survey.
- 7. Average loan-to-value ratio and average contractual life for new loans approved during the surveyed month are average figures weighted by the amount of new loans approved during the surveyed month by individual reporting institutions.
- 8. **Loans written off** over the past 12 months as a percentage of the average outstanding loans is calculated as: total value of loans written off during the past 12-month period as a percentage of the average outstanding loan value over the 12-month period [i.e. (opening + closing) ÷ 2].