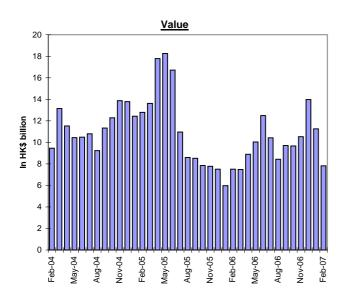
Results of Survey for February 2007				(Value in HK\$ million)	
February 2007 January 2007 23 authorized institutions					
1.					
••		Value	7,826	11,263	
	u.	M-o-M % change	-30.5%	-19.4%	
	b.	Number	4,731	7,020	
2.	Ne	w loans approved during month			
	a.	Value	10,357	12,478	
	h	M-o-M % change Number	-17.0% 6.244	-6.4%	
		Average size	6,244 1.66	7,393 1.69	
		Loan-to-value ratio (%)	61.9	59.1	
	e.	Contractual life (months)	237	239	
	f.	Loans associated with co-financing schemes - Value	407	534	
		- Value - Number	427 292	347	
	g.	Type of property transaction	v_	•	
	Ū	- Value			
		- Primary market	1,730	2,208	
		- Secondary market - Refinancing	6,881 1,747	7,884 2,386	
		- Number	1,747	2,300	
		- Primary market	898	969	
		- Secondary market	4,230	4,852	
	h	 Refinancing New loans approved during month but not yet drawn 	1,116	1,572	
	11.	- Value	8,077	8,535	
		- Number	4,869	4,862	
	i.	Number of applications (cases)	9,850	12,435	
3.	. <u>Outstanding loans</u>				
	a.	Value	529,448	530,208	
		M-o-M % change	-0.1% -0.3%	0.2% -0.3%	
	h	Y-o-Y % change Loans associated with co-financing schemes	-0.3%	-0.3%	
	٠.	Government-funded schemes:			
		- Value	36,745	37,142	
		- Number Schemes offered by the private sector:	52,384	52,753	
		- Value	24,325	24,634	
		- Number	15,895	16,027	
	C.	Delinquency ratio (%)	0.40	0.40	
		- More than 3 months - More than 6 months	0.18 0.09	0.18 0.09	
	d.	Rescheduled loan ratio (%)	0.27	0.26	
4.	Loans written off				
	<u>а</u> .	Value of loans written off during month	27	46	
	b.	Loans written off over the past 12 months			
		- Value	521	507	
		- As % of the average outstanding loans	0.1	0.1	
5.	Interest margin on new loans approved during month				
	a.	More than 2.5% below BLR	62.1%	61.6%	
	b. c.	More than 2.25% and up to 2.5% below BLR More than 2% and up to 2.25% below BLR	1.9% 1.1%	1.6% 1.1%	
	d.	More than 1.75% and up to 2% below BLR	0.7%	1.0%	
	e.	More than 1.5% and up to 1.75% below BLR	0.5%	0.3%	
	f.	More than 1.25% and up to 1.5% below BLR	0.3%	0.2%	
	g. h.	More than 1% and up to 1.25% below BLR More than 0.75% and up to 1% below BLR	0.0% 0.3%	0.1% 0.3%	
	i.	More than 0.5% and up to 0.75% below BLR	0.0%	0.0%	
	j.	More than 0.25% and up to 0.5% below BLR	0.0%	0.0%	
	k.	More than 0% and up to 0.25% below BLR	0.0%	0.0%	
	l. m.	At BLR Above BLR	0.1% 0.1%	0.1% 0.3%	
	n.	Fixed rate	0.0%	0.0%	
	Ο.	Others	32.9%	33.4%	

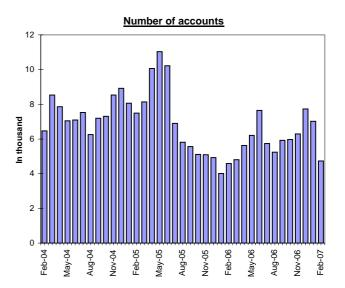
Abbreviation:

BLR refers to the best lending rate.

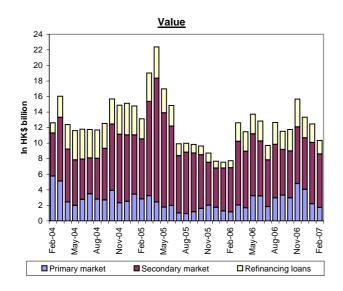
Residential Mortgage Loans in Hong Kong (23 authorized institutions)

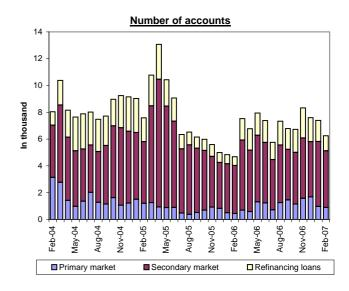
New Loans Drawn Down During Month





New Loans Approved During Month





Residential Mortgage Survey

Notes to Annex

- 1. The Residential Mortgage Survey is a continuous monthly survey covering 23 authorized institutions in the banking industry.
- Residential mortgage loans (RMLs) in this survey are loans (including refinancing loans) to private individuals for the purchase of residential properties, including uncompleted units, but other than those properties under the Home Ownership Scheme, the Private Sector Participation Scheme and the Tenants Purchase Scheme.
- 3. **Gross new loans made** are new mortgage loans drawn down during the surveyed month.
- 4. New loans approved are mortgage loans approved during the surveyed month. The loans can either be drawn down in the same month or in the following months. Loans that are approved but not yet drawn, which have implications for the amount of gross new loans made in the following months, are shown under the item "New loans approved during month but not yet drawn".
- 5. **Delinquency ratio** is measured by a ratio of total amount of overdue loans to total outstanding loans.
- 6. **Rescheduled loan ratio** is measured by a ratio of total amount of rescheduled loans to total outstanding loans.
- 7. **Co-financing schemes** refer to those schemes that involve provision of top-up finance by property developer(s) or other co-financier(s) in addition to mortgage loans advanced by authorized institutions. For loans associated with co-financing schemes, only the portion of loans advanced by reporting institutions is included in this survey.
- 8. Average loan-to-value ratio and average contractual life for new loans approved during the surveyed month are average figures weighted by the amount of new loans approved during the surveyed month by individual reporting institutions.
- 9. **Loans written off** over the past 12 months as a percentage of the average outstanding loans is calculated as: total value of loans written off during the past 12-month period as a percentage of the average outstanding loan value over the 12-month period [i.e. (opening + closing) ÷2].